VIN: Vehicle: 3' / F31 / Sports Wagon / 328d xdr / N47 / USA / left-hand drive / AUT / 2016 / 4

System version: 1.1.10 Data version: 3.54

> 63 10 004 Adjusting headlights




Comply with test prerequisites for headlight adjustment.



## Important!

Do not damage adjusting screws when adjusting headlights.




## F30,F31,F35,F80 only:

Carry out headlight adjustment at adjusting screws (1) and (2).

- 1. Adjusting screw primarily for vertical adjustment
- 2. Adjusting screw primarily for lateral adjustment

## After headlight adjustment:

Perform reference run. For this purpose, switch off and on the headlights. Check again headlight adjustment.




#### F34 only:

Carry out headlight adjustment at adjusting screws (1) and (2).

- 1. Adjusting screw primarily for vertical adjustment
- 2. Adjusting screw primarily for lateral adjustment

### After headlight adjustment:

Perform reference run. For this purpose, switch off and on the headlights. Check again headlight adjustment.



# Only for F32, F33, F36, F82, F83:

Carry out headlight adjustment at adjusting screws (1) and (2).

- 1. Adjusting screw primarily for vertical adjustment
- 2. Adjusting screw primarily for lateral adjustment

#### After headlight adjustment:

Perform reference run. For this purpose, switch off and on the headlights. Check again headlight adjustment.